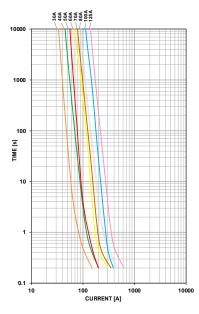
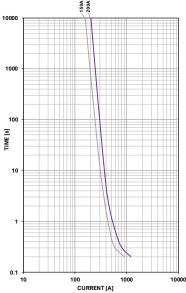
High Current Fuses





Time-Current Characteristic Curves





BF1 Fuses Rated 58V

This BF1 fuse is rated at 58V and offers a bolt-on fuse for high current wiring protection. Current rating 30A - 200A; with transparent housing material for easy detection of blown fuses.

Specifications

Voltage Rating: 58 VDC

Interrupting Rating: 1000A @32 VDC
Recommended Environmental Temperature: -40° to 125°C
Terminals Material: Tin plated copper alloy

 $\begin{array}{ll} \mbox{Housing Material:} & \mbox{PET-GF33 (U.L. 94 Flammability rating} - \mbox{V0)} \\ \mbox{Clear Housing Material:} & \mbox{PES (U.L. 94 Flammability rating} - \mbox{V0)} \end{array}$

Refers to: ISO 8820-5:2015, UL 248 Special Purpose Fuses





Ordering Information

Part Number	Rating	Package Size	Bolt Size	Bolt Hole Oty	
142.5631.xxxx	30 - 200	500	M5	2	
142.7010.xxxx	30 - 200	500	M6	2	
142.0020.xxxx	30 - 200	500	N/A	0	

Time-Current Characteristics

% of	Opening Time Min / Max (s)				
Rating	30-125A	150-200A			
75	-/-	360,000 / ∞			
100	360,000 / ∞	-/-			
110	14,400 /∞	-/-			
150	90 / 3,600	-/-			
200	3 / 100	1 / 15			
300	0.3 / 3	-/-			
350	-/-	0.3 / 5			
500	0.1 / 1	-/-			
600	-/-	0.1 / 1			

Ratings

	Part Number M5	Part Number M6	Current Rating (A)	Housing Material Color	Test Cable Size (mm²)	Typ. Voltage Drop (mV)	Typ.Cold Resistance (mΩ)	Typ. I ² t (A ² s)
	142.5631.5302 ¹	142.7010.5302 ¹	30		2.5	105	2.70	5,100
	142.5631.5402	142.7010.5402	40		4	90	1.56	6,800
	142.5631.5502	142.7010.5502	50		6	80	1.03	6,900
	142.5631.5602	142.7010.5602	60		6	75	0.75	16,200
	142.5631.5702	142.7010.5702	70		10	70	0.64	22,000
	142.5631.5802	142.7010.5802	80		10	70	0.55	25,600
	142.5631.6102	142.7010.6002	100		16	70	0.44	42,500
	142.5631.6122	142.7010.6122	125		25	70	0.34	62,500
	142.5631.6152	142.7010.6152	150		25	70	0.29	83,400
	142.5631.6202 ²	142.7010.6202	200		35	70	0.24	126,000

Note 1: Not UL rated

Note 2: Short Circuit Protector only

The typical I2t is an average value calculated from the breaking capacity tests by using the melting time before the arcing occurs.

REV07272021

Littelfuse products are not designed for, and shall not be used for, any purpose (including, without limitation, automotive, military, aerospace, medical, life-sustaining or nuclear facility applications, devices intended for surgical implant into the body, or any other application in which the failure or lack of desired operation of the product may result in personal injury, death, or property damage) other than those expressly set forth in applicable Littelfuse product documentation. Warranties granted by Littelfuse shall be deemed void for products used for any purpose not expressly set forth in applicable Littelfuse of the products used in applications not expressly intended by Littelfuse as set forth in applicable Littelfuse documentation. The sale and use of Littelfuse products is subject to Littelfuse Terms and Conditions of Sale, unless otherwise agreed by Littelfuse.

High Current Fuses

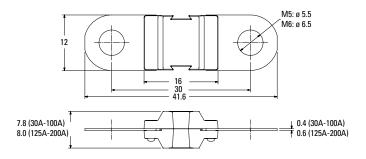


BF1 Fuse Rated 58V

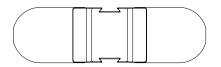
Dimensions

Dimensions in mm for reference only. See outline drawing for dimensions and tolerances.

BF1 2 Holes M5/M6

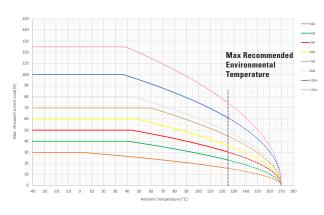


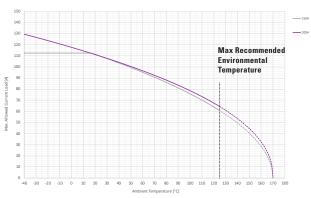
BF1 No Holes versions



Typical Derating of Fuse Melting Element

Temperature Security Margin is 20% Please contact Littelfuse® for Details Regarding Derating Test Set-Up.





Temperature Table

	max. allowed current load [A] at ambient temperature (typical derating)						
	-40°C	0°C	20°C	65°C	85°C	110°C	125°C
30A	30	30	28	24	21	18	16
40A	40	40	40	36	32	27	23
50A	50	50	50	46	41	35	30
60A	60	60	60	55	50	42	36
70A	70	70	70	68	61	51	45
80A	80	80	80	74	66	56	49
100A	100	100	100	90	81	70	61
125A	125	125	125	112	101	86	75
150A	113	113	111	93	84	70	61
200A	129	118	111	95	86	73	64

Derating curves may change depending on the final condition of the application (terminals characteristics, wire size etc..).
Please ask Littelfuse for more information.

REV07272021

Littelfuse products are not designed for, and shall not be used for, any purpose (including, without limitation, automotive, military, aerospace, medical, life-saving, life-sustaining or nuclear facility applications, devices intended for surgical implant into the body, or any other application in which the failure or lack of desired operation of the product may result in personal injury, death, or property damage) other than those expressly set forth in applicable Littelfuse product documentation. Warranties granted by Littelfuse shall be deemed void for products used for any purpose not expressly set forth in applicable Littelfuse documentation. Littelfuse shall be deemed void for products used for any purpose not expressly set forth in applicable Littelfuse forms and Conditions of Sale, unless otherwise agreed by Littelfuse.