

322/332 Series Lead-free 3AB, Very Fast-acting Fuse





The 322 and 332 Series are 3AB Very Fast-Acting fuses for protection of Silicon Controlled Rectifiers and similar solid-









Features

Description

state devices.

- In accordance with UL Standard 248-14
- · Available in cartridge format only
- RoHS compliant and Lead-free

Agency Approvals

Agency	Agency File Number	Ampere Range	Series	
71	E10480	12A - 30A	322	
c FL °us	E10480	1A - 10A	332	
PS E	NBK080306-JP1021A NBK080306-JP1021B	1-5A 6-10A	332	
Œ	C€ N/A		322/332	

Applications

Used as supplementary protection in appliance or utilization equipment to provide individual protection for components or internal circuits.

Electrical Characteristics for Series

% of Ampere Rating	Ampere Rating	Opening Time		
100% 1 – 30		4 hours, Minimum		
3500/	1 – 10	.2 second, Maximum		
250%	12 – 30	1 sec.ond, Maximum.		

Electrical Characteristic Specifications by Item

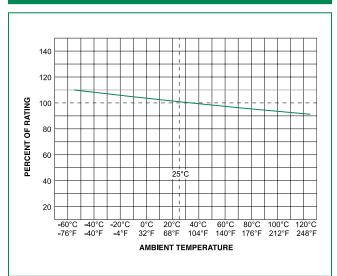
	Ampere	Voltage		Nominal Cold	Nominal	Agency Approvals			
Amp Code		Interrupting Rating	Resistance Melting (Ohms) I²t (A² sec)	PS E	9 1	c FN ° us	Œ		
001.	1	250		0.0927	0.146	×		х	х
1.25	1.25	250		0.0804	0.204	×		х	Х
002.	2	250		0.0416	0.790	×		х	Х
003.	3	250	100A@250Vac 100A@125Vdc 200A@72Vdc	0.0245	2.760	×		х	Х
004.	4	250		0.0179	3.360	x		х	Х
005.	5	250		0.0128	6.250	х		х	х
006.	6	250		0.0117	8.208	x		х	х
007.	7	250		0.0108	10.58	х		х	х
008.	8	250		0.0088	16.45	×		х	Х
009.	9	250		0.0077	20.66	х		х	х
010.	10	250		0.0073	24.0	х		x	х
012.	12	65		0.0057	38.0		х		х
015.	15	65	200A@65Vac 1000A@65Vdc	0.0043	59.0		х		Х
020.	20	65		0.0034	192.0		х		х
025.*	25	65		0.0029	325.0		х		х
030.*	30	65		0.0023	540.0		х		Х

^{*} Ratings from 1A to 10A are available for 332 series

^{*} Ratings from 12A to 30A are available for 322 series, these ratings are RoHS compliant version.

Axial Lead & Cartridge Fuses 3AB > Very Fast-Acting > 322/332 Series

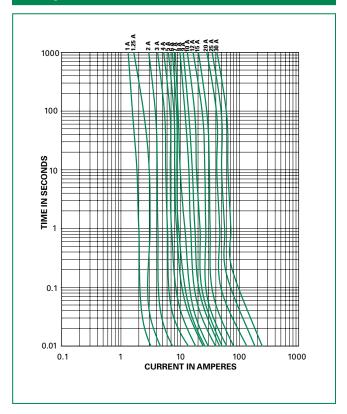
Temperature Re-rating Curve



Note:

Rerating depicted in this curve is in addition to the industry practice derating of 25% for continuous operation.

Average Time Current Curves



Product Characteristics

Materials	Body: Ceramic Cap: Nickel–plated brass			
Terminal Strength	MIL-STD-202, Method 211, Test Condition A			
Solderability	MIL-STD-202 Method 208			
Product Marking	Cap1: Cap2:	Brand logo, current and voltage ratings Series and agency approval marks		

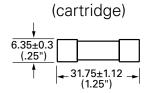
Operating Temperature	−55°C to +125°C
Thermal Shock	MIL-STD-202, Method 107, Test Condition B: (5 cycles -65°C to +125°C)
Vibration	MIL-STD-202, Method 201
Humidity	MIL-STD-202, Method 103, Test Condition A: High RH (95%) and Elevated temperature (40°C) for 240 hours
Salt Spray	MIL- STD-202, Method 101, Test Condition B



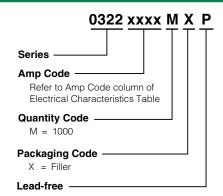
Dimensions

Measurements displayed in millimeters (inches)

322 000P / 332 000P Series



Part Numbering System



Packaging

Packaging Option	Packaging Specification	Quantity	Quantity & Packaging Code	Reel Size	
322 Series					
Bulk	N/A	1000	MX	N/A	
Bulk	N/A	100	HX	N/A	
332 Series					
Bulk	N/A	100	HX	N/A	
Bulk	N/A	1000	MX	N/A	

Additional Information















Samples 332 Series



Accessories 322 & 332 Series

For recommended fuse accessories for this product series, see 'Recommended Accessories' section.

Recommended Accessories

Accessory Type	Series	Description		Max Application Amperage
	<u>155100</u>	Twist-Lock In-Line Fuseholder	32	20
Holder	<u>342</u>	342 Traditional Panel Mount Fuseholder		20
	<u>346</u>	Panel Mount Flip-Top Shock-Safe Fuseholder		15
	<u>345</u>	Shock-Safe Fuseholder with PC Mount, Solder Mount and Panel Mount options	250	20
Block	<u>354</u>	354 Low Profile OMNI-BLOK® Fuse Block 359 High Current Screw Terminal Fuse Block		30
BIOCK	<u>359</u>			30
Clin	<u>122</u>	High Current Traditional PC Board Fuse Clip	1000	30
Clip -	<u>101</u>	Rivet/Eyelet Type Fuse Clip	1000	15

Notes:

- 1. Do not use in applications above rating.
 2. Please refer to fuseholder data sheet for specific re-rating information.
 3. Please contact factory for applications greater than the max voltage and amperage shown.

Disclaimer Notice - Information furnished is believed to be accurate and reliable. However, users should independently evaluate the suitability of and test each product selected for their own applications. Littelfuse products are not designed for, and may not be used in, all applications. Read complete Disclaimer Notice at: www.littelfuse.com/disclaimer-electronics