

Agency Approvals

Agency	Agency File/Certificate Number	Ampere Range
c FL °us	E67006	0.800A - 6.3A
PS	JET 1896-31007-2002	1A - 5A
VDE	40037351	1A - 6.3A

Additional Information







Accessories



Samples

Description

The 369 Series are TE5® Time-Lag Fuses, 300V rated and designed in accordance to IEC 60127-3.

Features

- Halogen free, Lead-free and RoHS compliant
- Reduced PCB space requirements
- Direct solderable or plug-in versions
- Internationally approved
- Low internal resistance
- Shock safe casing
- Vibration resistant
- Recognized to UL/CSA/NMX 248-1 and UL/CSA/NMX 248-14
- Conforms to EN/J 60127-1 and EN/J 60127-3

Applications

■ Electronic Ballast

Electrical Characteristics

% of Ampere Rating	Opening Time
150%	1 Hour, Minimum
210%	120 sec., Maximum
275%	400 ms., Min.; 10 sec., Max.
400%	150 ms., Min.;, 3 sec., Max.
1000%	20 ms., Min.; 150 ms., Max.

Electrical Characteristics

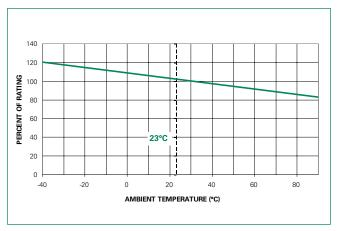
. Amp Volt		Voltage	oltage	Nominal Cold	Voltage	Power	Melting	Agency Approvals		
Amp Code	Rating, I _N (A)	Rating (V)	Breaking Capacity	Resistance (Ohms) ¹	Drop 1.0 × IN max. (mV)	Dissipation 1.5 x IN max. (mW)	Integral 10 × IN max. (A2s)	c FU °us	PS	VDE
0800	0.800	300		0.0960	110	280	5.1200	Х		
1100	1.00	300		0.0715	115	400	8.0000	X	×	Х
1160	1.60	300		0.0400	95	600	18.4320	X	X	Х
1200	2.00	300	50A	0.0298	90	700	29.0000	X	×	Х
1315	3.15	300	@300VAC	0.0170	80	1100	78.3880	×	X	×
1400	4.00	300		0.0128	75	1200	126.4000	X	X	Х
1500	5.00	300		0.0101	70	1000	106.2500	X	×	Х
1630	6.30	300		0.0077	65	1200	160.7400	X		×

Note:

1. Resistance is measured at 10% of rated current, 25°C.



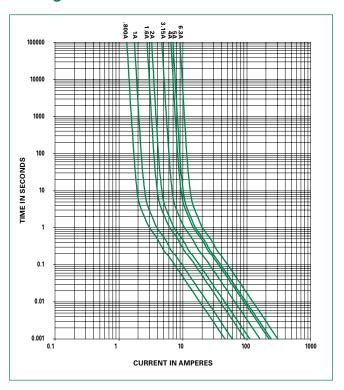
Temperature Re-rating Curve



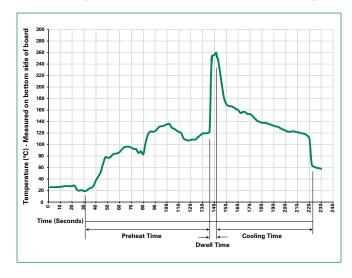
Note:

 Rerating depicted in this curve is in addition to the standard derating of 25% for continuous operation.

Average Time Current Curves



Soldering Parameters - Wave Soldering



Recommended Process Parameters:

Wave Parameter	Lead-Free Recommendation
Preheat: (Depends on Flux Activation Temperature)	(Typical Industry Recommendation)
Temperature Minimum:	100°C
Temperature Maximum:	150°C
Preheat Time:	60-180 seconds
Solder Pot Temperature:	260°C Maximum
Solder Dwell Time:	2-5 seconds

Recommended Hand-Solder Parameters:

Solder Iron Temperature: 350°C +/- 5°C

Heating Time: 5 seconds max.

Note: These devices are not recommended for IR or Convection Reflow process.

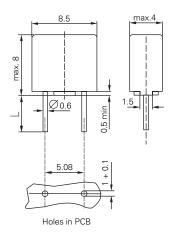


Product Characteristics

Materials	Base/Cap: Black/Brown Thermoplastic Polyamide PA 6.6, UL 94 V0 Round Pins: Tin-plated Copper		
Lead Pull Strength	10N (IEC 60068-2-21)		
Solderability	260°C, ≤ 3s. (Wave) 350°C, ≤ 1s. (Soldering Iron)		
Soldering Heat Resistance	260°C, 10s. (IEC 60068-2-20) 350°C, 3s. (Soldering Iron)		

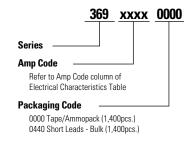
Operating Temperature	-40°C to +85°C (consider re-rating)		
Climatic Category	-40°C to +85°C/21 days (IEC 60068-1,-2-1,-2-2,-2-78) +10°C to +60°C RH, ≤ 75% yearly average, without dew, maximum value for 30 days-95%		
Stock Conditions			
Vibration Resistance	24 cycles at 15 min. each (IEC 60068-2-6) 10 - 60Hz at 0.75mm amplitude 60 - 2000Hz at 10g acceleration		

Dimensions (mm)



Long Leads (L=18.8mm) Short Leads (L=4.3mm)

Part Numbering System



Packaging

Packaging Option	Packaging Specification	Quantity	Quantity & Packaging Code	Taping Width		
	369 Series					
Tape & Ammopack	N/A	1,400	0000	N/A		
Short Leads	N/A	1,400	0440	N/A		

