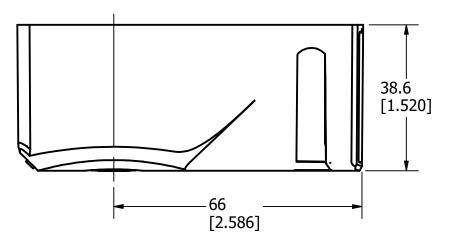
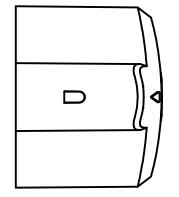
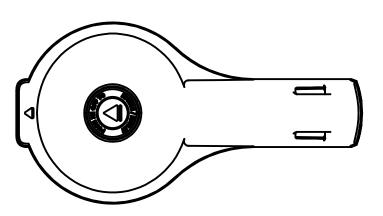

PART NUMBER	UPC CODE
LDM3SI11	07945831087







REVISION						
REV	DATE	DESCRIPTION				
Α	5/15/23	526513GCP - RELEASE MRY				



1 1					1			
NO	O COMPONENT NO		DESC	CRIPTION	QTY/M	U/M		
BILL OF MATERIAL								
<s> CRITICAL CHARACTERISTIC</s>			ICAL CHARACTERISTIC	FOR PART SAFETY/COM	1PLIANCE			
● DENOTE		OTES CRITICAL CHARA	CTERISTICS.					
CPK DENOTES CPK DIMENSIONS, -MINIMUM CPK VALUE								
DENOTES A CHARACTERISTIC THAT PROVIDES AN INDICATIO OF PROCESS PERFORMANCE. PROCEDURE FOR MEASUREMEN AND TRACKING TO BE DEFINED IN LITTELFUSE INSPECTION INSTRUCTIONS.				ASUREMENT				
(CP DENOTES CP DIMENSIONS, -MINIMUM CP VALUE MUST BE WITHIN THE DIMENSIONAL LIMITATIONS SHOWN ON DRAWING AND INITIALLY LOCATED TO ALLOW FOR MAXIMUM TOOL LIFE.					В		
MATL SPEC				FINISH				
DRW myork			DATE 1/5/2023	SCALE NTS	FINISH GOOD WT GRAMS/PIECE			
UNLESS OTHERWISE SPECIFIED, DIMENSIONS ARE IN MILLIMETERS, DIMENSIONS IN								

UNLESS OTHERWISE SPECIFIED, DIMENSIONS ARE IN MILLIMETERS, DIMENSIONS IN BRACKETS [] ARE INCHES DIMENSIONING AND DO NOT INCLUDE PLATING. TOLERANCING TO BE INTERPRETED IN ACCORDANCE WITH ANSI Y14.5M-1994

3RD ANGLE PROJECTION

TITLE

DIRECT HANDLE 100-200A OUTLINE



REVISION DRWG NO.

SHEET 1 OF 1

OL-LDM3SI11