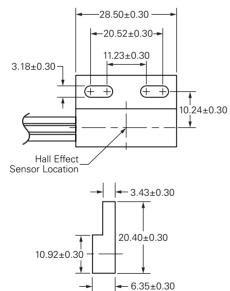


# 55300 Flat Pack Rotary Hall Sensor

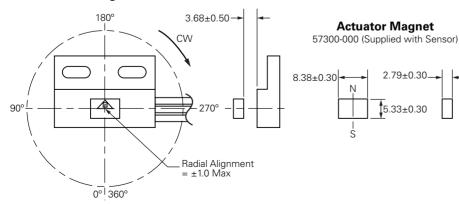


#### **Dimensions**

Dimensions in mm



#### **Actuator Magnet Rotation**



## Description

The Littelfuse 55300 Series of rotary absolute position sensors provide angular measurement between 0 and 360 degrees. This unit is activated by a remote magnet, thus allowing a larger stack up of mechanical tolerances that are not feasible with the integral magnet version 55250. The internal design of the sensor uses non-contact magnetic Hall effect technology with options of analog or PWM output signals. This sensor is immune to the performance limitations of the wiper based products that are associated with mechanical wear or contamination.

The 55300 package design commonly finds applications within all types of vehicle and industrial segments and designed to operate in the harsh environments of the industrial and commercial vehicle, the sensor has an operating temperature range between -40°C and 105°C. This unit incorporates automotive grade EMI/EMC and reverse battery polarity protection, as well as commercial grade 20 AWG-TXL automotive wire and the option of a Molex type sealed connector.

#### **Features**

- 360° Angular sensing range
- Absolute rotary position sensing
- Analog output

#### **Benefits**

- Long life no wear components
- High speed

# **Applications**

- Absolute rotary encoding
- Pedal position
- Shaft position

• Non-contact measuring

RoHS

- EMC protection
- Compact robust package

· Unaffected by harsh environments

- Lever position
- Float level sensing
- Non-contact potentiometer



# 55300 Flat Pack Rotary Hall Sensor

## **Specifications**

Hall Effect Device			Rotational Analog Output
Operating Voltage	Recommended	Vdc	4.5 to 5.5
Over Voltage	Absolute Max <sup>1</sup>	Vdc	20
Reverse Voltage	Absolute Max <sup>1</sup>	Vdc	-10
Supply Current		mA - max.	16
Output Current		mA - max.	-8 to +8
Programmed Output Voltage Range		Vdc	0.5 to 4.5
Programmed Sensing Range		Degrees	360
Resolution		Degrees	0.11
Accuracy <sup>2</sup>		Degrees	±4
Response Time		ms-Max	4
Start-up Time		ms-Max	15
Temperature	Operating	°C	-40 to +105
Actuator Positional Tolerances	Air Gap <sup>3</sup> Radial Alignment <sup>3</sup>	mm mm	3.68 ±0.50 ±1.0
Pin Out	Size Insulation Length	AWG SAE mm	20 J-1128, Type TXL 300

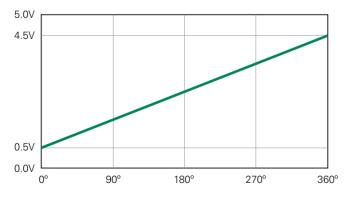
Notes:

1. This is a stress rating only. Functional operation is not implied.

2. When used in conjunction with the supplied 57300-000 actuator under typical conditions. Accuracy is affected by the sensor and actuator alignment, air gap and the presence of external magnetic fields or materials. Consult Littlefuse for details.

3. When used in conjunction with the supplied 57300-000 actuator.

# **Output Signal**



### **Customization Options**

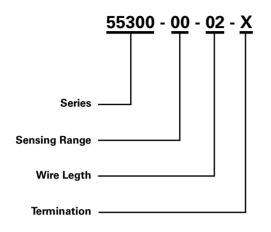
Customized versions available. Contact Littelfuse for details.

- Angular sensing range
- Output type: Analog, PWM, or SPI
- Connectors and terminals
- Wire type and length
- Magnetic actuators



# 55300 Flat Pack Rotary Hall Sensor

### **Part Numbering System**



#### **Termination Options**

Select Option	Description	Color	Function
A	Stripped Leads	Black White Red	Ground Signal V (in)
С	Molex Connector MX 150 33481-0301	Black White Red	Pin 1: Black/Ground Pin 2: White/Signal Pin 3: Red/V(in)

#### Packaging

Packaging Option	Packaging Specification	Quantity	Quantity and Packaging Code	Taping Width
Bulk	Bulk	500	N/A	N/A

**Disclaimer Notice** - Information furnished is believed to be accurate and reliable. However, users should independently evaluate the suitability of and test each product selected for their own applications. Littelfuse products are not designed for, and may not be used in, all applications. Read complete Disclaimer Notice at <u>www.littelfuse.com/disclaimer-electronics</u>.