

ITV Devices

SMT Battery Protection Device

PRODUCT: ITV9550L4030

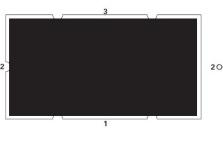
DOCUMENT: SCD29535 REV LETTER: A REV DATE: MARCH 7, 2020 PAGE NO.: 1 OF 2

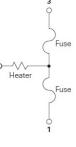
Specification Status: Released

TABLE I. Electrical Rating:

Current	100% x I _{rated}			
Capacity	No Melting			
Out Time	200% x I _{rated}			
Cut Time	< 1 min			
Interrupting	100A, power on 5 ms, power off 995 ms, 10000 cycles			
Current	No Melting			
Over Voltage	In energian values range the fusing time is strain			
Operation	In operation voltage range, the fusing time is <1min.			

Device Circuit:





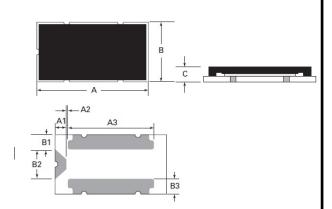


TABLE II. DIMENSIONS (mm):

А	9.50 ± 0.2
В	5.00 ± 0.3
С	2.00 max
A1	0.89 ± 0.1
A2	0.15 ± 0.1
A3	7.32 ± 0.1
B1	1.32 ± 0.1
B2	2.36 ± 0.1
B3	1.25 ± 0.1

TABLE III. Electrical Specification:

Dort Number	Maulina	Irated	Cells in	V _{max}	nax Ibreak VOI		Resista	ince	Age Appr	
Part Number	Marking	(A)	series	(V _{DC})	(A)	(V)	R _{heater} (Ω)	R _{fuse} (mΩ)	c FL us	TOVRheinland
ITV9550L4030	LF4030	30	9 ~ 10	62	80	28.0 ~ 46.9	40.0 ~ 60.0	0.5 ~ 2.5	Pending	Pending

Notes:

I_{rated:} Current carrying capacity that is measured at 40°C thermal equilibrium condition.

I_{break}: The current that the fuse element is able to interrupt.

 V_{max} : The maximum voltage that can be cut off by fuse.

V_{OP}: Range of operation voltage.

 $R_{\mbox{\scriptsize heater}}$. The resistance of the heating element.

 R_{fuse} : The resistance of the fuse element.

Cells in series: Number of battery cells connected in series in the circuit for ITV device to protect.

• Value specified is determined by using the PWB with 6mm*2oz copper traces, AWG10 covered wire, and 0.6mm glass epoxy PCB.



ITV Devices

SMT Battery Protection Device

Halogen Free*

PRODUCT: ITV9550L4030

DOCUMENT: SCD29535 REV LETTER: A REV DATE: MARCH 7, 2020 PAGE NO.: 2 OF 2

Materials Information:

ROHS Compliant

ELV Compliant





* Halogen Free refers to: Br≤900ppm, Cl≤900ppm, Br+Cl≤1500ppm.

Environmental Specifications:

Storage Temperature	emperature 0~35°C, ≤ 70%RH					
	3 months after shipment					
Operating Temperature	-10°C to +65°C					
	100±5°C, 250 hours					
Hot Passive Aging	No structural damage and functional failure					
Humidity Aging	60ºC±2ºC, 90~95%R.H. 250 hours					
Humidity Aging	No structural damage and functional failure					
Cold Passive Aging	-20±3ºC, 500 hours					
Cold Passive Aging	No structural damage and functional failure					
	MIL-STD-202 Method 107G					
Thermal Shock	+125ºC /-55ºC, 100 times					
	No structural damage and functional failure					

Information furnished is believed to be accurate and reliable. However, users should independently evaluate the suitability of and test each product selected for their own applications. Littelfuse products are not designed for, and shall not be used for, any purpose (including, without limitation, military, aerospace, medical, lifesaving, life-sustaining or nuclear facility applications, devices intended for surgical implant into the body, or any other application in which the failure or lack of desired operation of the product may result in personal injury, death, or property damage) other than those expressly set forth in applicable Littelfuse product documentation. Warranties granted by Littelfuse shall be deemed void for products used for any purpose not expressly set forth in applicable Littelfuse documentation. Littelfuse shall not be liable for any claims or damages arising out of products used in applications not expressly intended by Littelfuse as set forth in applicable Littelfuse documentation. The sale and use of Littelfuse products is subject to Littelfuse Terms and Conditions of Sale, unless otherwise agreed by Littelfuse.